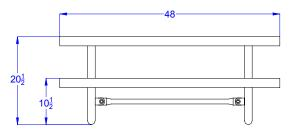
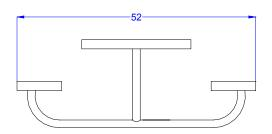


941-101 4FT CHAMPION FREE STANDING KIDS TABLE





Part No.	Description	Qty.
642-211	4' Kids Table Top	1
622-011	4' Kids Seat	2
634-210	Kids Table Stand	2
634-211	Kids Table Brace	1
516-058	3/8" x 1-1/2" SS Hex Bolt	14
516-028	3/8" SS Nylock Nut	14
516-023	3/8" SS Washer	28

Assembly Instructions

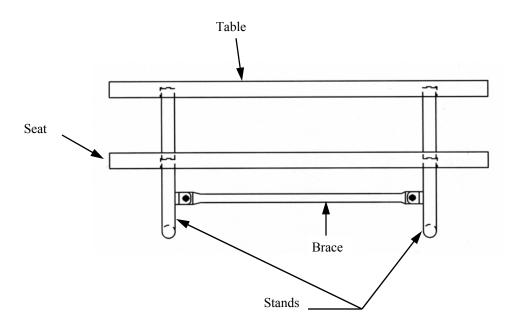
- 1 Drill plastic out of the mounting holes on the stands, top, seats and brace using a 7/16" dia. drill bit.
- 2 Fasten the top & seats to the stands loosely and then fasten the brace to the stands.
- 3 Tighten all of the bolts.

Periodic check of bolt tightness recommended.

In Accordance to California law: WARNING This product contains a chemical know to the State of California to cause cancer and birth defects or other reproductive harm.







Part No.	Description	Qty.
642-213	6' Kids Table Top	1
622-013	6' Kids Seat	2
634-210	Kids Table Stand	2
634-213	Kids Table Brace 47-1/2"	1
516-053	3/8" x 1-1/4" SS Hex Bolt	14
516-028	3/8" SS Nylock Nut	14
516-023	3/8" SS Washer	28

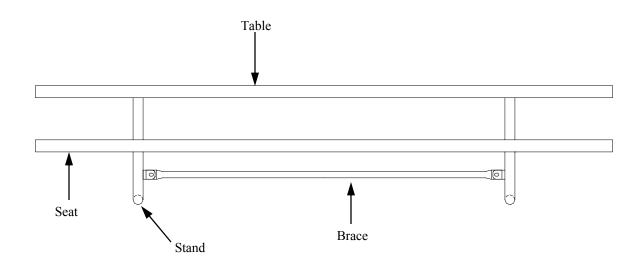
- 1 Drill plastic out of the mounting holes on the stands, top, seats and brace using a 7/16" dia. drill bit.
- 2 Fasten the top & seats to the stands loosely and then fasten the brace to the stands.
- 3 Tighten all of the bolts.

In Accordance to California law: WARNING This product contains a chemical know to the State of California to cause cancer and birth defects or other reproductive harm.

Periodic check of bolt tightness recommended.



941-501



Part No.	Description	Qty.
642-215	8' Kids Table Top	1
622-015	8' Seat	2
634-210	Kids Table Stand	2
634-215	8' Kids Table Brace	1
516-053	3/8" x 1-1/4" SS Hex Bolt	14
516-028	3/8" SS Nylock Nut	14
516-023	3/8" SS Washer	28

- 1 Drill plastic out of the mounting holes on the stands, top, seats and brace using a 7/16" dia. drill bit
- 2 Fasten the top & seats to the stands loosely and then fasten the brace to the stands.
- 3 Make sure that the Table Top and Seats are level, then tighten all of the bolts.

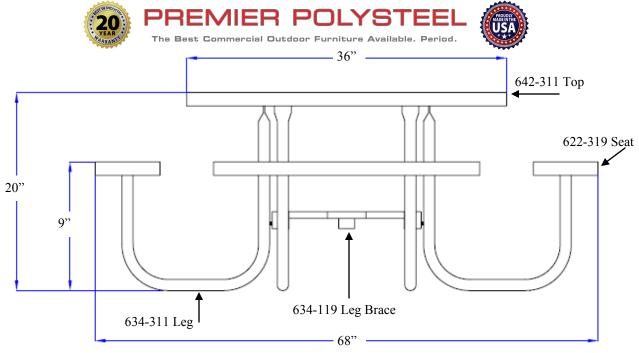
Periodic check of bolt tightness recommended

In Accordance to California law: WARNING This product contains a chemical know to the State of California to cause cancer and birth defects or other reproductive harm.

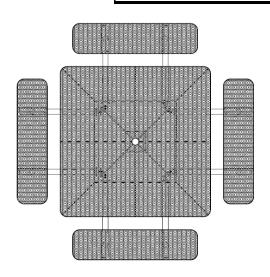




944-091 Champion Table, Expanded Metal



Part No.	Description	Qty.
642-311	3' Sq. Kids Table Top	1
622-319	30" Table Seat	4
634-119	Leg Brace	1
634-311	3' Sq. Kids Table Leg	8
516-058	3/8" x 1-12/" SS Hex Bolt	24
516-028	3/8" SS Nylock Nut	32
516-023	3/8" SS Flat Washer	56





product contains a chemical know to the State of

California to cause cancer and birth defects or

- 1. With table top upside down bolt 2 opposing legs on to top.
- 2. Attach "x" shaped leg brace to the 2 legs.
- 3. Attach the other 6 legs fastening to the "x" shaped leg brace as you go.
- 4. Attach seats to other end of leg. The vertical portion of the angle iron leg top bolts flush with the seat support bar.
- 5. Put the nuts on the bolts fastening legs to the "x" shaped leg brace.